







**EVERY DAY MADE BETTER®** 











# YOUR DAILY ROUTINE

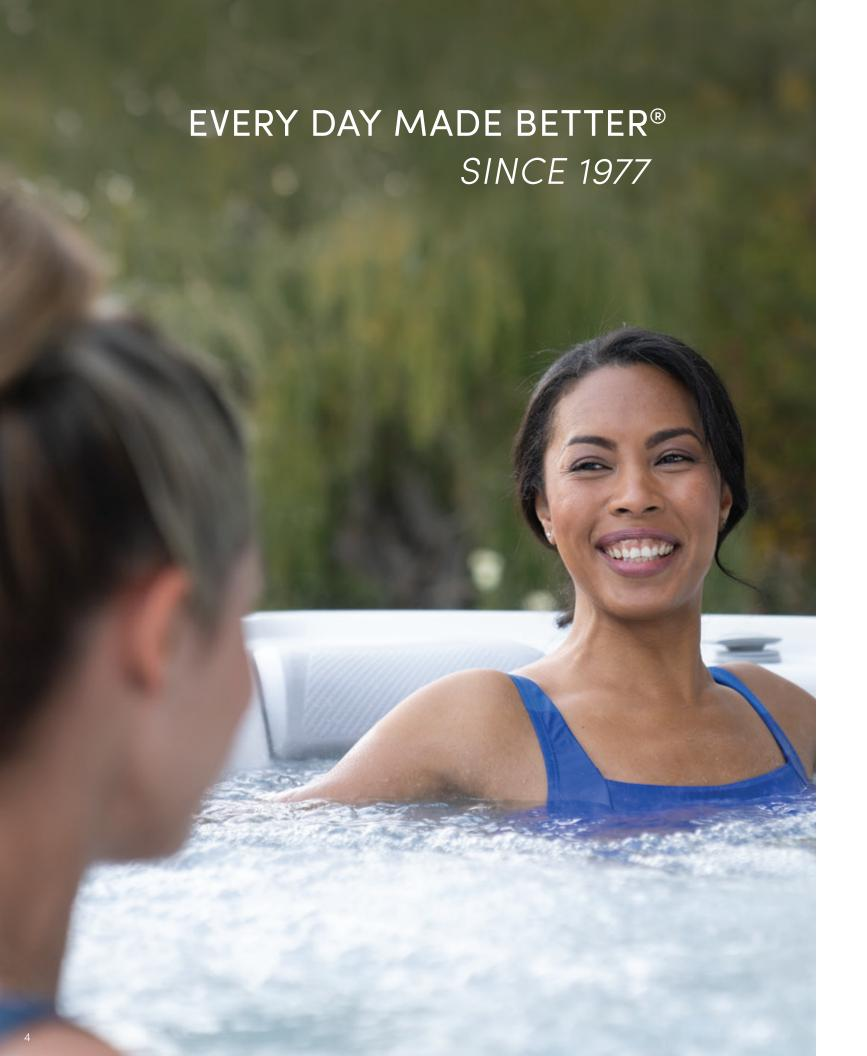
With Hot Spring® Spas, every day is a chance to start fresh, with heat that awakens, crystal clear water that invites, and innovation that you can feel—inspiring you to do more, experience more, and live more.

At the end of the day, we'll help you get ready for what's next.

UNLEASH YOUR BEST SELF.™

## **Get Immersed**

| Why Hot Spring Spas                               | 4  |
|---|----|
| Smarter, Cleaner, Simpler, Better Water           | 10 |
| Spa Collections                                   | 12 |
| Necessories®                                      | 34 |
| The Absolute Best Hot Tub Ownership Experience® _ | 38 |
| Specifications                                    | 40 |
| Warranty  | 46 |
| Collection Comparison                             | 47 |



With over four decades of experience and almost two million hot tubs sold, Hot Spring Spas has earned its place as the industry leader by providing customers with the Absolute Best Hot Tub Ownership Experience®, through innovation, uncompromising quality, and a focus on wellness and vitality.

#### **INNOVATION IS AT OUR CORE**

Since 1977, when Hot Spring Spas introduced the first fully insulated hot tub with underwater lighting and top-loading filters, we've continued to raise the bar with breakthrough technologies like Moto-Massage®, the world's first moving hydrotherapy jet, and the FreshWater® Salt System, the worry-free way to keep spa water clean, fresh, and natural-feeling. Our newest innovation, FreshWater IQ, applies cutting-edge technology to make water care easier than ever.

#### WELLNESS, REDEFINED

Wellness is at the core of everything we do. Our hot tubs deliver benefits that extend beyond relaxation to provide well-being, stress relief, and vitality. Enjoy the soothing warmth and hydromassage, alone or with friends and family, for a healthier, happier you.

#### QUALITY YOU CAN COUNT ON

Every Hot Spring spa is engineered to provide relaxation and vitality, now, and for decades to come. Experience the legendary massage, easy water care, leading energy efficiency, and unmatched customer care that has made us the world's best-selling hot tub brand.









#### **ENGINEERED TO KEEP YOU MOVING**

Thoughtfully placed jets target specific muscle groups from neck and shoulders to back, calves, wrists, and feet. Hot Spring spas deliver a winning combination of buoyancy, heat, and hydromassage to speed up muscle recovery and boost performance during exercise and everyday activities. Warm water massage increases blood flow, improving flexibility, and releasing endorphins that help reduce pain.

#### **SLEEP WELL & WAKE UP ENERGIZED**

Relaxing in a hot tub in the evening helps you wind down and de-stress. It also helps physically prepare you for sleep by elevating your body temperature, releasing melatonin, and calming brain activity so you can enjoy a good night's rest naturally and awaken refreshed!

#### **BETTER CONNECTION**


Spending distraction-free time in a hot tub invites you to connect on a deeper level with the people who matter most in your life. The benefits flow well beyond just your time in the water, they fill your life with moments that fuel your best relationships.







## THE HOT SPRING ADVANTAGES







## Legendary Massage

Smooth, ergonomic seating conforms to your body, perfectly positioning you for maximum stress relief.

A variety of jets, including the patented Moto-Massage®

DX moving jet, are strategically placed to target muscle groups from neck and shoulders to back, calves, wrists, and feet.

Personalized controls further enhance your experience. The Comfort Control® System lets you fine-tune the mix of air and water, while the SmartJet® System lets you customize water flow to different jet groups and seats.

## **Worry-Free Water Care**

Your best hot tub experience begins with pure, crystal-clear water that looks and smells fresh, each and every time.

From innovative, low-maintenance filtration that effectively removes impurities to accessories that reduce contaminants in your fill water, we've simplified water care so you can spend more time enjoying your spa, and less time maintaining it.

The ground-breaking FreshWater® IQ System regularly tests your spa water and displays clear instructions to simplify water care maintenance. It combines the power of salt and the revolutionary technology of our Smart Monitoring System so you can enjoy clean, natural-feeling water and fewer water changes.

## **Low Monthly Operating Costs**

Every component of our Energy Smart® System is designed to work together to ensure your spa is always hot and ready - while keeping energy costs low.

With features like high-density insulation that locks in heat; our SilentFlo 5000® Circulation Pump that uses less energy than a 40-watt light bulb; a patented pump shroud that recycles heat to reduce energy consumption; and custom-fit WeatherPro® covers with an exclusive hinge seal, all Hot Spring spa models meet or exceed stringent California Energy Commission (CEC) and APSP 14 energy efficiency standards for portable spas.

## MONTHLY COST ESTIMATES

#### Rate x Kilowatt Hour

| City             | Temp          | kWh | Rate   | Cost    |
|------------------|---------------|-----|--------|---------|
| Miami, FL        | 75 °F / 23 °C | 100 | \$0.10 | \$10.00 |
| Las Vegas, NV    | 70 °F / 21 °C | 122 | \$0.08 | \$9.76  |
| Tulsa, OK        | 60 °F / 15 °C | 166 | \$0.08 | \$13.28 |
| Seattle, WA      | 55 °F / 12 °C | 188 | \$0.08 | \$15.04 |
| Chicago, IL      | 50 °F / 10 °C | 210 | \$0.10 | \$21.00 |
| Calgary, Canada* | 40 °F / 4 °C  | 253 | \$0.11 | \$27.83 |

Temp: Approximate annual mean ambient temperature kWh: Approximate average kilowatt hours per month to operate spa\*\* Rate: Approximate average rate charged per kilowatt hour in dollars\*\*\* Cost: Approximate average monthly energy cost to operate spa\*\*

8

<sup>\*</sup> In Canadian dollars; based on average rates from the Alberta Utilities Commission, March 2022.

<sup>\*\*</sup> Based on a medium-sized Highlife Collection spa set at 102 °F used six times per week – 15 minutes with jets on and 15 minutes with jets off during each use. Testing conducted by independent third-party certified laboratory in a controlled environmental chamber at multiple ambient temperatures using continuous data acquisition monitoring of watts, temperature and humidity, with all equipment calibrated to ensure data accuracy. Individual energy consumption will vary depending on set water temperature, actual consumer usage patterns, and actual environmental ambient conditions.

<sup>\*\*\*</sup> Based on rates from the U.S. Energy Information Administration, November 2021. Rates subject to change. Check with your local electricity provider for your current rate.





## **Smarter**

#### WE PUT THE IQ IN LIQUID

Our patented smart monitoring technology, found only in the FreshWater IQ System, regularly tests your water every hour with more accuracy than test strips, and provides clear, on-screen instructions when adjustments are needed. With a glance at your spa's control panel, you'll see what's needed to keep your spa water fresh, balanced, and ready to enjoy.

## Cleaner

#### BETTER WATER. FEWER ADDITIVES.

FreshWater IQ uses the FreshWater Salt System to generate the perfect amount of chlorine. With fewer chemicals, water feels softer and gentler on eyes and skin, and can stay clean and fresh up to a full year\*, conserving water and saving money. The FreshWater Salt System works with our proprietary 100% no-bypass filtration system to help you experience the best spa water possible.

## Simpler

#### FINALLY, WATER CARE MADE EASY

Take the guesswork out of water care. Easy-to-follow on-screen recommendations help you maintain clean, natural-feeling water.

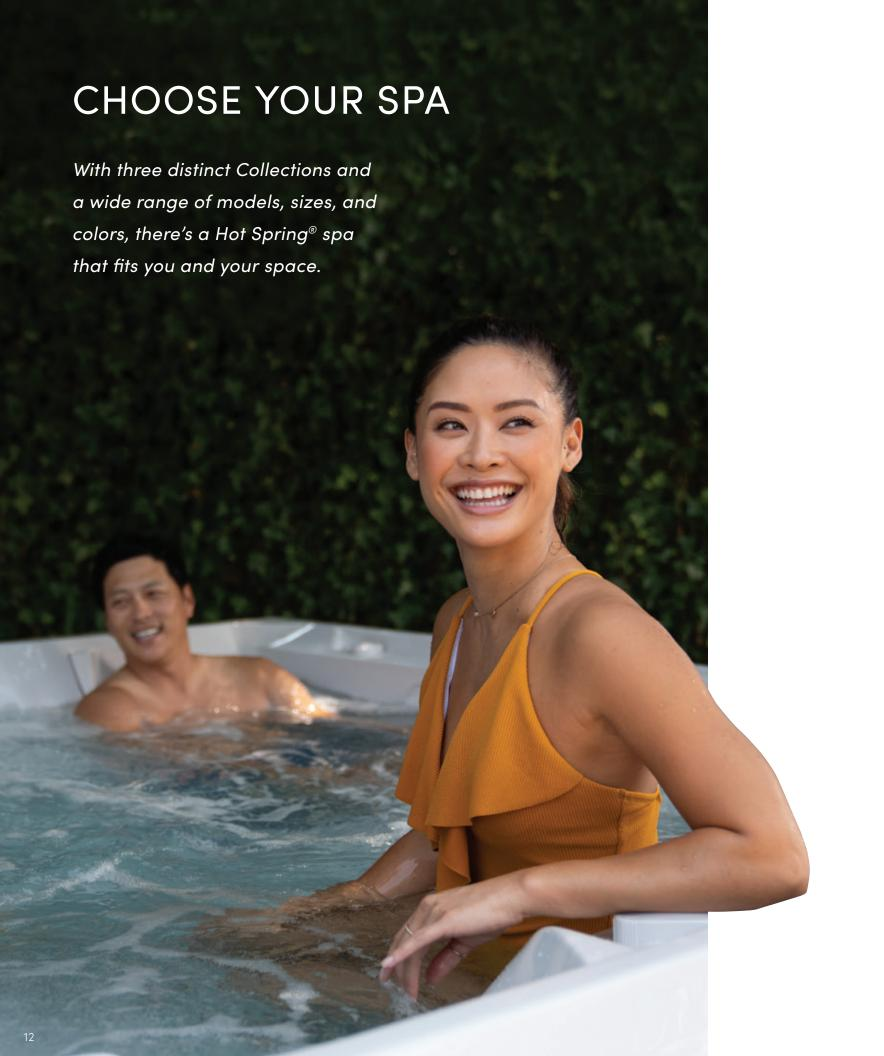
#### Better

#### THE MOST COMPREHENSIVE WATER CARE SYSTEM AVAILABLE

Fully integrated and easy-to-use, FreshWater IQ helps you keep your spa water clean, balanced, and natural-feeling for *The Absolute Best Hot Tub Ownership Experience*®.



\*Many factors affect the life of spa water, such as bather load and water chemistry. When these factors are accounted for and the spa is properly maintained, the FreshWater Salt System will keep water clean and clear for up to a full year.



Our best to unleash your best.
Legendary massage, leading energy
efficiency, and crystal clear water for
the ultimate hydrotherapy experience.



## LIMELIGHT® COLLECTION

Bring your hot tub experience to new levels with the perfect balance of form, function, and value.



## HOT SPOT® COLLECTION

The quality, innovation, and performance you expect from a Hot Spring spa, priced to fit your budget.



## Our Best. To Unleash Your Best.

For those who expect the most out of life, the Highlife Collection is everything a hot tub can be. Exceptionally designed. Intentionally engineered. Generously appointed. It's our very best.









## LEGENDARY MASSAGE





## **BACK MASSAGE LIKE NO OTHER**

Our very best spas feature our most legendary innovation— Moto-Massage® DX jet. Patented moving jets provide powerful water streams that sweep up and down your back for a massage like no other.



#### PERFECT POSITIONING

Sculpted seats cradle your body's contours in a natural position to help relieve pressure and deliver a better spa experience.

Each jet is perfectly and intentionally positioned to target specific muscles, resulting in a distinctive massage from your neck to your shoulders, back, wrists, calves, and feet.



#### PERSONALIZED CONTROL

Simply adjust the jet face with the Comfort Control® System to personalize each soak with a powerful massage or a soft touch. Customize the waterflow to different jet groups or seats throughout the spa with the SmartJet® System.

## EASY WATER CARE



#### SMARTER. CLEANER. SIMPLER. BETTER.

Available on all Highlife Collection spas, FreshWater® IQ is a smart, in-line, water care system that regularly tests your spa water and displays clear instructions to help you maintain clean, natural-feeling water. At a glance, you can tell when chemicals are needed, taking the guesswork out of keeping your spa water balanced and ready to enjoy.



#### 100% CLEAN, 100% OF THE TIME

All water in a Highlife Collection spa is filtered 100% of the time, meaning every drop of water passes through filters, even when you're soaking with the jets on.

The key is our proprietary no-bypass filtration system paired with our exclusive high-flow Tri-X® filters featuring 3D technology that provides a more effective filtration area than traditional paper filters of the same size to filter significantly more water.

Every drop of water is cleaned every time it moves, no exceptions. You simply will not find cleaner water in any other spa.



## **ENERGY SMART® SYSTEM**

## Keeps Spa Water Hot and Energy Bills Low

Through a combination of innovations, Highlife Collection spas offer the very best in energy-saving design so that your spa will be hot and ready when you are.



#### **ENHANCED ENERGY EFFICIENCY**

Built for durability and long life, each Highlife Collection spa features a polymer structure, multiple layers of high density foam insulation, and an insulated base pan, eliminating gaps and voids while locking in heat and maximizing energy efficiency.



#### **DEDICATED CIRCULATION PUMP**

The SilentoFlo 5000® circulation pump is a dedicated pump that continuously circulates spa water 24 hours a day, while using less energy than a 40-watt light bulb. This eliminates the need to rely on high-powered jet pumps to circulate water, reducing energy costs and wear.



#### **RECYCLED HEAT**

A Hot Spring-exclusive patented pump shroud captures heat generated in the spa's equipment compartment and recycles it, transferring heat to the water to reduce energy consumption.



#### LOGO LIGHT INDICATOR

Be confident your spa is hot and ready before you even step outside with the Ready Indicator Light in the Hot Spring® logo. It also doubles as a valuable diagnostic tool, letting you know when your spa needs attention.

## STRIKINGLY BEAUTIFUL

## Bold, Yet Elegant. Fresh, Yet Timeless. Graceful, Yet Powerful.

The Highlife® Collection redefines how a hot tub looks. Elegantly contoured corners reveal accent lights that beckon you closer. Stainless steel and brushed metal finishes add richness and refinement. Clean lines, elegant appointments, and durable materials all work together in harmony to create a unique look that both inspires and endures.





## **GRANDEE®**

7 Seats 49 Jets 8'4" x 7'7" x 38"



## **ENVOY®**

5 Seats 55 Jets 8'4" x 7'7" x 38"



## **ARIA**®

5 Seats 42 Jets 7'3" x 7'3" x 36"



## **VANGUARD®**

6 Seats 42 Jets 7'3" x 7'3" x 36"



## **SOVEREIGN®**

5 Seats 32 Jets 6'8" x 7'9" x 33"



## **PRODIGY®**

5 Seats 28 Jets 7' x 6'6" x 33"



## JETSETTER® LX

3 Seats 30 Jets 7' x 5'8" x 33"



## **JETSETTER®**

3 Seats 22 Jets 7' x 5'8" x 33"







Java



Charcoal



Linen



Brushed Nickel

## **SHELLS**

Blackwood





Platinum













## **COVERS**





Gray



Shadow

Pebble



Storm

Ice Gray



**STEPS** 









Download the free Virtual View<sup>™</sup> AR app and use augmented reality to see how a Hot Spring spa can transform your space.



#### **COMBINATION OPTIONS**

| Cabinet | Blackwood                            | Java  | Charcoal   | Linen   | Brushed Nickel                       |
|---------|--------------------------------------|---|--|---|--------------------------------------|
| Shell   | Alpine White<br>Ice Gray<br>Platinum | Alpine White<br>Ice Gray<br>Ivory<br>Tuscan Sun<br>Pebble | Alpine White<br>Ice Gray<br>Platinum<br>Tuscan Sun<br>Pebble | Alpine White<br>Ivory<br>Tuscan Sun<br>Pebble | Alpine White<br>Ice Gray<br>Platinum |
| Cover   | Black                                | Storm   | Gray   | Shadow  | Black                                |

Actual colors and products may vary from print representation. See dealer to verify.



## Advanced Design and Features. A Cut Above.


Featuring fresh, clean lines, mood lighting, and sleek corner accents, Limelight Collection spas stand out from the crowd. Best-in-class features and a legendary Hot Spring® experience make these spas a cut above the rest.







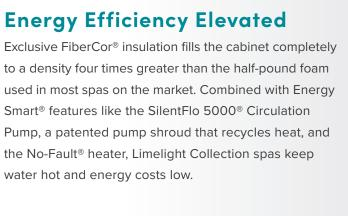




## Personalized Massage

Thoughtfully placed jets target specific muscle groups, from your neck to your shoulders, back, calves, wrists, and feet. In Limelight Collection spas, you have a variety of choices for a complete, full-body massage in sculpted seats that position your body to relieve stress and keep you in place.

Our Comfort Control® System lets you adjust intensity, while our SmartJet® System directs water flow to specific jet groups for a truly personalized massage experience.







## **Dual-Action Filtration**

Our unique two-filter design provides for more effective, constant filtration. One filter is dedicated to the circulation pump. The other is dedicated to the jet pumps to clean water when the jets are running. Working together, these two filters provide more total effective filtration area to keep water cleaner with less maintenance.

## See Things in a Whole New Light

Limelight Collection spas feature our highest count of lights for a stylish soak. The interior lighting system features multiple points of light placed to accent the contours of the spa shell. Two exterior LED light bars integrate with the front corners of the spa, creating a uniquely elegant look that is unlike any other. Match the color to your mood by selecting the hue and brightness of your choice or cycle through all six vibrant choices.



#### **READY WHEN YOU ARE**

You'll always know when your spa is ready – even from a distance. A color-coded Ready Indicator Light shows at a glance when your water is at the set temperature. The light will indicate if your spa needs maintenance, a filter change, or service.





PRISM™

7 Seats 73 Jets 9'2" x 7'7" x 38"



**PULSE®** 

7 Seats 49 Jets 7'5" x 7'5" x 38"



**FLAIR®** 

6 Seats 43 Jets 7' x 7' x 36"



FLASH™

7 Seats 41 Jets 7' x 7' x 36"



BEAM™

4 Seats 19 Jets

6' 8" x 6' 8" x 33"



## VISUALIZE THESE SPAS IN YOUR SPACE

Download the free Virtual View™ AR app and use augmented reality to see how a Hot Spring spa can transform your space.





## **SHELLS**







Desert







Ice Gray Alpine White

## **COVERS**









Sable



**COMBINATION OPTIONS** 

| Cabinet | Espresso   | Sable  | Coastal Gray   |
|---------|--|--|--|
| Shell   | Alpine White<br>Ice Gray<br>Desert<br>Platinum<br>Tuscan Sun | Alpine White<br>Ice Gray<br>Desert<br>Platinum<br>Tuscan Sun | Alpine White<br>Ice Gray<br>Desert<br>Platinum<br>Tuscan Sun |
| Cover   | Storm  | Storm  | Storm  |

Actual colors and products may vary from print representation. See dealer to verify.

Quality, Performance, and Value. Maximize Your Everyday.

Eye-catching design, unique massage, and trusted quality from the industry leader. Hot Spot Collection spas help you maximize every day for years to come.











## **Legacy of Legendary Massage**

Experience the complete massage you expect from a Hot Spring® spa in the Hot Spot Collection. A variety of jet types, powered by our reliable Wavemaster® pump, work together with personalized control to deliver a legendary massage.

The SX and TX models feature the exclusive, revolutionary Moto-Massage® moving jet with a warm stream of water that sweeps up and down the length of your back for a truly unparalleled hydromassage experience.



## **Easy Water Care**

The simpler, cleaner, fresher way to hot tub™. The FreshWater® Salt System is a revolution in water care. Water is sanitized with a titanium cartridge that automatically generates chlorine from salt for soft, natural-feeling water without harsh odors, itchy skin, or irritated eyes. This breakthrough technology is the simple way to keep your hot tub water clean and feeling soft for up to a full year.\*



## **Energy Efficiency**

Keeping water hot and energy costs low, each Hot Spot Collection spa features FiberCor® insulation, completely filling the cabinet to a density four times greater than the half-pound foam used in most spas on the market. Paired with custom-fit WeatherPro® covers with an exclusive hinge seal, you'll soak with confidence knowing your Hot Spot Collection spa meets or exceeds stringent California Energy Commission (CEC) and APSP 14 energy efficiency standards for portable spas.

\*Many factors affect the life of spa water, such as bather load and water chemistry. When spa water is properly maintained considering these factors, a 3-pack of FreshWater Salt System cartridges will keep water clean and clear for up to a full year.



## EYE-CATCHING DESIGN

Each spa creates a dynamic backyard focal point with distinctive design details. Subtly embossed cabinets give the look of natural materials yet provide the durability of advanced composites. Choose between three stunning cabinet colors that can be combined with a variety of shell finishes to create a look that complements your home.

## **Details Deliver a Difference**



Multi-color LED lights inside and out\*\* accentuate the design of your spa while setting the mood with a single color or revolving display.




Convenient floor drain makes scheduled water changes a breeze.



The large bar top offers space to place your favorite beverage, phone, or other hot tubbing accessory within reach throughout your soak.



Sculpted seating contours your body and integrated pillows cradle your head and neck to create a comfortable soaking experience.



Backed by a decades-long reputation for outstanding quality and value, you can count on years of enjoyment and reliability with your Hot Spot Collection hot tub.

<sup>\*\*</sup>Exterior lighting not available on SX and TX models



**RHYTHM**®

7 Seats 40 Jets

7' x 7' x 36"



**RELAY®** 

6 Seats 40 Jets

7' x 7' x 36"



PACE™

5 Seats 24 Jets

6'10" x 6'10" x 33"



## STRIDE®

3 Seats

20 Jets

7' x 5'5" x 29"



## SX

3 Seats

18 Jets

6' x 6'5" x 33"



## TX

2 Seats

11 Jets

6' x 6' x 29"



## VISUALIZE THESE SPAS IN YOUR SPACE

Download the free Virtual View<sup>™</sup> AR app and use augmented reality to see how a Hot Spring spa can transform your space.







Tuscan Sun

**COVERS** 



Pebble



Pearl







Gray



**STEPS** 



Almond



| Cabinet | Havana  | Storm   | Almond  |
|---------|---|---|---|
| Shell   | Alpine White<br>Pearl<br>Pebble<br>Tuscan Sun | Alpine White<br>Pearl<br>Pebble<br>Tuscan Sun | Alpine White<br>Pearl<br>Pebble<br>Tuscan Sun |
| Cover   | Black   | Gray  | Chestnut                                      |

Actual colors and products may vary from print representation. See dealer to verify.



## WeatherPro® Covers

Available in contemporary shades to complement any home and outdoor space, WeatherPro covers feature durable, fade-resistant materials that provide superior resistance to the elements, while meeting the rigorous energy standards set by the California Energy Commission (CEC) for portable spas. These custom-fit covers lock in heat to save energy and ensure that your spa stays warm and ready for your next soak.



## **Cover Lifters**

Our patented cover lifter systems make opening and closing the spa cover simple, helping maintain your hot tub, extending the life of your cover, and, most importantly, making it easier for you to enjoy your spa every day.



## **COVERCRADLE®**

For the ultimate in ease, this robust system offers an ultra-smooth gliding mechanism and the power of pneumatic springs to support covers on even our largest spas.


Requires 24" minimum clearance.



## **UPRITE**®

Ideal for tight spaces and recessed spa installations, the UpRite cover lifter also provides an element of privacy by holding your folded cover in a vertical position.

Requires just 7" minimum clearance.



#### LIFT 'N GLIDE®

The Lift 'n Glide is easy to operate – simply lift the cover, glide it back, and enjoy your soak.

Requires 14" minimum clearance.



# Limelight® Collection Hot Spot® Collection Highlife® Collection

## Spa Side Enhancements

Thoughtful spa side additions help elevate your hot tubbing experience.

#### **UMBRELLA**

Shade your spa with the 360° rotatable spa side umbrella, featuring a 9'9" diameter canopy.

#### **TOWEL TREE**

Keep your towel within reach on the stylish and easy-to-assemble aluminum towel tree.

#### **HANDRAIL**

Safely enter and exit your spa with our sturdy handrail that swings to allow access from inside and outside the spa. It also features a battery-powered LED light for added convenience and safety.

## Steps

Complete your Hot Spring spa set up with steps that make it easier to get into and out of your hot tub. Our steps are designed to match your Hot Spring spa with coordinating colors and cabinet matching materials.

## **Technology that Simplifies**

#### CONNECTED SPA KIT & HOT SPRING® SPAS APP

Control and monitor your spa from your smartphone with the Hot Spring Spas app. Powered by the Connect Spa Kit, the app allows you to control your spa any time from virtually anywhere. Remotely control spa functions like FreshWater® Salt System, jets, lighting, and more. Have peace of mind knowing what's happening with your spa even when you're not at home. Monitor regular maintenance needs and locate your closest dealer to schedule service. All from your mobile device.

Available on most Hot Spring spa models built after 2014.

The Connected Spa Kit is a remote system that relies on connections of Wi-Fi components between the spa and a home network. The system is for the convenience of the hot tub owner and does not replace regular physical inspection and/or maintenance of the hot tub.

## **Technology that Enhances**

#### **MUSIC OPTIONS**

Enjoy audio entertainment with your Hot Spring spa. When you opt for a music-ready spa, you get built-in speakers. You can add a wireless Bluetooth® audio system, which allows you to connect your spa to your home entertainment system and other devices. Kick up your music experience with a subwoofer, too, and you might never leave the water.

## **Technology that Invigorates**


#### **COOL WATER TEMPERATURES**

Take a revitalizing dip on a hot day, or enjoy cold-water therapy any time with the CoolZone™ System that can chill the water as low as 60° F. Depending on ambient temperature, the system can also improve energy efficiency during normal operation by reducing the amount of time the No-Fault® heater operates. This can translate to additional energy cost savings.

Available on select Highlife and Limelight Collection models.









## **Hot Spring Leads The Way**

As the world's best-selling spa brand, Hot Spring earned its reputation for quality and innovation. But we don't stop there. Our focus is on providing The Absolute Best Hot Tub Ownership Experience® through unparalleled massage, worry-free water care, energy saving features, and unmatched customer care. With a Hot Spring spa, you can relax today, tomorrow, and long after your purchase.

45+ Years of Excellence | 1.8 Million+ Spas Sold | 50 States & 70 Countries

## The Best Retailer Partners

Our group of authorized Hot Spring dealers provides unparalleled customer care as you shop for, purchase, and enjoy your new hot tub. With sales and service centers located worldwide, we have the most extensive support network in the industry.

## A Brand You Can Trust

For more than 45 years, we've built our reputation on quality and have earned TradeCertified™ certification for providing a superior ownership experience every year since the award's inception in 2005.





Hot Spring Spas is a brand of Watkins Wellness, the leader in hot tub and aquatic fitness products. Watkins Wellness is part of MASCO Corporation, a Fortune 500 company whose family of quality home products includes:





hansgrohe

"We love our spa! It helps us relax and wipeout the stress of the day."



Paul - Surprise, AZ

See what real Hot Spring owners are saying at hotspring.com/reviews

|                          | GRANDEE <sup>®</sup>  | ENVOY®  | ARIA®   | VANGUARD®  |
|--------------------------|---|---|---|--|
| Seat Capacity            | 7   | 5   | 5   | 6  |
| Dimensions               | 8'4" x 7'7" x 38"   | 8'4" x 7'7" x 38"   | 7'3" x 7'3" x 36"   | 7'3" x 7'3" x 36"  |
| (Subject to Change)      | 254 cm x 231 cm x 97cm  | 254 cm x 231 cm x 97 cm   | 221 cm x 221 cm x 91 cm   | 221 cm x 221 cm x 91 cm  |
| Jet Count                | 49  | 55  | 42  | 42   |
| Water Capacity           | 455 g / 1725 L  | 455 g / 1725 L  | 365 g / 1400 L  | 375 g / 1425 L   |
| Dry Weight               | 790 lb / 360 kg   | 785 lb / 355 kg   | 680 lb / 310 kg   | 710 lb / 320 kg  |
| Filled Weight            | 5810 lb / 2645 kg   | 5455 lb / 2480 kg   | 4600 lb / 2110 kg   | 4890 lb / 2225 kg  |
| Shell Colors             | Alpine White, Ice Gray, Ivory,  | Alpine White, Ice Gray, Ivory,  | Alpine White, Ice Gray, Ivory,  | Alpine White, Ice Gray, Ivory,   |
|                          | Pebble, Platinum, Tuscan Sun  | Pebble, Platinum, Tuscan Sun  | Pebble, Platinum, Tuscan Sun  | Pebble, Platinum, Tuscan Sun   |
| Cabinet Colors           | Blackwood, Brushed Nickel,  | Blackwood, Brushed Nickel,  | Blackwood, Brushed Nickel,  | Blackwood, Brushed Nickel,   |
|                          | Charcoal, Java, Linen   | Charcoal, Java, Linen   | Charcoal, Java, Linen   | Charcoal, Java, Linen  |
| Cabinet Type             | Highlife® All-Weather Low   | Highlife® All-Weather Low   | Highlife® All-Weather Low   | Highlife® All-Weather Low  |
|                          | Maintenance   | Maintenance   | Maintenance   | Maintenance  |
| Step Type                | Highlife Step:  | Highlife Step:  | Highlife Step:  | Highlife Step:   |
|                          | Blackwood, Charcoal, Java, Linen  | Blackwood, Charcoal, Java, Linen  | Blackwood, Charcoal, Java, Linen  | Blackwood, Charcoal, Java, Linen   |
| Cover Colors             | Black, Gray, Shadow, Storm  | Black, Gray, Shadow, Storm  | Black, Gray, Shadow, Storm  | Black, Gray, Shadow, Storm   |
| Cover Lifters            | CoverCradle®, CoverCradle® II,  | CoverCradle®, CoverCradle® II,  | CoverCradle®, CoverCradle® II,  | CoverCradle®, CoverCradle® II,   |
|                          | Lift n' Glide®, Uprite®   | Lift n' Glide®, Uprite®   | Lift n' Glide®, Uprite®   | Lift n' Glide®, Uprite®  |
| Bottom Seal              | Polymeric Molded Base Pan   | Polymeric Molded Base Pan   | Polymeric Molded Base Pan   | Polymeric Molded Base Pan  |
| Lighting                 | Luminescence® Multi-Color LED with 4 Zone Mood Settings   | Luminescence® Multi-Color LED with 4 Zone Mood Settings   | Luminescence® Multi-Color LED with 4 Zone Mood Settings   | Luminescence® Multi-Color LED with 4 Zone Mood Settings  |
| Logo Light               | Hot Spring Logo Badge   | Hot Spring Logo Badge   | Hot Spring Logo Badge   | Hot Spring Logo Badge  |
|                          | Diagnostic Self-Dimming   | Diagnostic Self-Dimming   | Diagnostic Self-Dimming   | Diagnostic Self-Dimming  |
|                          | Status Light  | Status Light  | Status Light  | Status Light   |
| Jet Pump 1               | Wavemaster® 9000 1-Speed  | Wavemaster® 9000 1-Speed  | Wavemaster® 9000 1-Speed  | Wavemaster® 9000 1-Speed   |
|                          | 2.5 HP, Continuous Duty   | 2.5 HP, Continuous Duty   | 2.5 HP, Continuous Duty   | 2.5 HP, Continuous Duty  |
|                          | (5.2 HP, Breakdown Torque)  | (5.2 HP, Breakdown Torque)  | (5.2 HP, Breakdown Torque)  | (5.2 HP, Breakdown Torque)   |
| Jet Pump 2               | Wavemaster® 9200 2-Speed  | Wavemaster® 9200 2-Speed  | Wavemaster® 9200 2-Speed  | Wavemaster® 9200 2-Speed   |
|                          | 2.5 HP, Continuous Duty   | 2.5 HP, Continuous Duty   | 2.5 HP, Continuous Duty   | 2.5 HP, Continuous Duty  |
|                          | (5.2 HP, Breakdown Torque)  | (5.2 HP, Breakdown Torque)  | (5.2 HP, Breakdown Torque)  | (5.2 HP, Breakdown Torque)   |
| Jets                     | 2 Moto-Massage® DX Jets (2) 2 SoothingStream® Jets 2 JetStream® Jets 3 Hydromassage Rotary Jets 2 Hydromassage Directional Jets 10 Hydrostream® Directional Jets 26 Precision® Directional Jets | 2 Moto-Massage® DX Jets (2) 2 SoothingStream® Jets 5 JetStream® Jets 2 Hydromassage Rotary Jets 2 Hydromassage Directional Jets 6 Hydrostream® Directional Jets 4 Precision® Rotary Jets 30 Precision® Directional Jets | 2 Moto-Massage® DX Jets (2) 2 SoothingStream® Jets 4 JetStream® Jets 2 Hydromassage Rotary Jets 2 Hydrostream® Directional Jets 2 Precision® Rotary Jets 26 Precision® Directional Jets | 2 Moto-Massage® DX Jets (2)<br>2 SoothingStream® Jets<br>2 JetStream® Jets<br>2 Hydromassage Rotary Jets<br>10 Hydrostream® Directional Jets<br>22 Precision® Directional Jets |
| Controls                 | IQ 2020® Color LCD Touchscreen  | IQ 2020® Color LCD Touchscreen  | IQ 2020® Color LCD Touchscreen  | IQ 2020® Color LCD Touchscreen   |
| Circulation Pump         | SilentFlo 5000® Quiet   | SilentFlo 5000® Quiet   | SilentFlo 5000® Quiet   | SilentFlo 5000® Quiet  |
|                          | Continuous Filtration   | Continuous Filtration   | Continuous Filtration   | Continuous Filtration  |
| Heater                   | No-Fault®   | No-Fault®   | No-Fault®   | No-Fault®  |
|                          | 4000w/230v  | 4000w/230v  | 4000w/230v  | 4000w/230v   |
| Filtration               | 5 Tri-X® 65 sq ft Filters, 325 sq ft  | 5 Tri-X® 65 sq ft Filters, 325 sq ft  | 5 Tri-X® 65 sq ft Filters, 325 sq ft  | 5 Tri-X® 65 sq ft Filters, 325 sq ft   |
|                          | Total Surface Area, Top-Loading,  | Total Surface Area, Top-Loading,  | Total Surface Area, Top-Loading,  | Total Surface Area, Top-Loading,   |
|                          | 100% No-Bypass Filtration   | 100% No-Bypass Filtration   | 100% No-Bypass Filtration   | 100% No-Bypass Filtration  |
| Water Care System        | FreshWater® Salt System Included,   | FreshWater® Salt System Included,   | FreshWater® Salt System Included,   | FreshWater® Salt System Included,  |
|                          | Smart Monitoring System Ready   | Smart Monitoring System Ready   | Smart Monitoring System Ready   | Smart Monitoring System Ready  |
| Electrical Requirements  | 230v/50 amp, 60 Hz  | 230v/50 amp, 60 Hz  | 230v/50 amp, 60 Hz  | 230v/50 amp, 60 Hz   |
| GFCI Protected Sub-Panel | Included  | Included  | Included  | Included   |
| Music System (Optional)  | Wireless Audio System with  | Wireless Audio System with  | Wireless Audio System with  | Wireless Audio System with   |
|                          | Bluetooth® Technology   | Bluetooth® Technology   | Bluetooth® Technology   | Bluetooth® Technology  |
| Water Features           | BellaFontana® Fountain  | BellaFontana® Fountain  | BellaFontana® Fountain  | BellaFontana® Fountain   |

|                                   | SOVEREIGN®  | PRODIGY®  | JETSETTER® LX  | JETSETTER®   |
|-----------------------------------|---|---|--|--|
| Seat Capacity                     | 5   | 5   | 3  | 3  |
| Dimensions<br>(Subject to Change) | 6'8" x 7'9" x 33"<br>203 cm x 236 cm x 84 cm  | 7'0" x 6'6" x 33"<br>213 cm x 198 cm x 84 cm  | 7'0" x 5'8" x 33"<br>213 cm x 173 cm x 84 cm   | 7'0" x 5'8" x 33"<br>213 cm x 173 cm x 84 cm   |
| Jet Count                         | 32  | 28  | 30   | 22   |
| Water Capacity                    | 330 g / 1250 L  | 270 g / 1025 L  | 250 g / 950 L  | 245 g / 925 L  |
| Dry Weight                        | 600 lb / 270 kg   | 575 lb / 260 kg   | 515 lb / 235 kg  | 500 lb / 225 kg  |
| Filled Weight                     | 4230 lb / 1920 kg   | 3705 lb / 1685 kg   | 3125 lb / 1425 kg  | 3070 lb / 1390 kg  |
| Shell Colors                      | Alpine White, Ice Gray, Ivory,<br>Pebble, Platinum, Tuscan Sun  | Alpine White, Ice Gray, Ivory,<br>Pebble, Platinum, Tuscan Sun  | Alpine White, Ice Gray, Ivory,<br>Pebble, Platinum, Tuscan Sun   | Alpine White, Ice Gray, Ivory,<br>Pebble, Platinum, Tuscan Sun   |
| Cabinet Colors                    | Blackwood, Brushed Nickel,<br>Charcoal, Java, Linen   | Blackwood, Brushed Nickel,<br>Charcoal, Java, Linen   | Blackwood, Brushed Nickel,<br>Charcoal, Java, Linen  | Blackwood, Brushed Nickel,<br>Charcoal, Java, Linen  |
| Cabinet Type                      | Highlife® All-Weather Low<br>Maintenance  | Highlife® All-Weather Low<br>Maintenance  | Highlife® All-Weather Low<br>Maintenance   | Highlife® All-Weather Low<br>Maintenance   |
| Step Type                         | Highlife Step:<br>Blackwood, Charcoal, Java, Linen  | Highlife Step:<br>Blackwood, Charcoal, Java, Linen  | Highlife Step:<br>Blackwood, Charcoal, Java, Linen   | Highlife Step:<br>Blackwood, Charcoal, Java, Linen   |
| Cover Colors                      | Black, Gray, Shadow, Storm  | Black, Gray, Shadow, Storm  | Black, Gray, Shadow, Storm   | Black, Gray, Shadow, Storm   |
| Cover Lifters                     | CoverCradle®, CoverCradle® II,<br>Lift n' Glide®, Uprite®   | CoverCradle®, CoverCradle® II,<br>Lift n' Glide®  | CoverCradle®, CoverCradle® II,<br>Lift n' Glide®   | CoverCradle®, CoverCradle® II,<br>Lift n' Glide®   |
| Bottom Seal                       | Polymeric Molded Base Pan   | Polymeric Molded Base Pan   | Polymeric Molded Base Pan  | Polymeric Molded Base Pan  |
| Lighting                          | Luminescence® Multi-Color LED with 4 Zone Mood Settings   | Luminescence® Multi-Color LED with 4 Zone Mood Settings   | Luminescence® Multi-Color LED with 4 Zone Mood Settings  | Luminescence® Multi-Color LED with 4 Zone Mood Settings  |
| Logo Light                        | Hot Spring Logo Badge<br>Diagnostic Self-Dimming<br>Status Light  | Hot Spring Logo Badge<br>Diagnostic Self-Dimming<br>Status Light  | Hot Spring Logo Badge<br>Diagnostic Self-Dimming<br>Status Light   | Hot Spring Logo Badge<br>Diagnostic Self-Dimming<br>Status Light   |
| Jet Pump 1                        | Wavemaster® 9200 2-Speed<br>2.5 HP, Continuous Duty<br>(5.2 HP, Breakdown Torque)   | Wavemaster® 9200 2-Speed<br>2.5 HP, Continuous Duty<br>(5.2 HP, Breakdown Torque)   | Wavemaster® 9000 1-Speed<br>2.5 HP, Continuous Duty<br>(5.2 HP, Breakdown Torque)  | Wavemaster® 7000 1-Speed<br>1.65 HP, Continuous Duty<br>(3.5 HP, Breakdown Torque)   |
| Jet Pump 2                        | N/A   | N/A   | N/A  | N/A  |
| Jets                              | 1 Moto-Massage® DX Jet (2) 2 SoothingStream® Jets 3 JetStream® Jets 2 Hydromassage Rotary Jets 1 Hydrostream® Directional Jet 2 Precision® Rotary Jets 20 Precision® Directional Jets | 1 Moto-Massage® DX Jet (2) 2 SoothingStream® Jets 1 JetStream® Jet 2 Hydromassage Rotary Jets 1 Hydromassage Directional Jet 4 Hydrostream® Directional Jets 16 Precision® Directional Jets | 1 Moto-Massage® DX Jet (2)<br>2 SoothingStream® Jets<br>3 JetStream® Jets<br>1 Hydromassage Rotary Jet<br>2 Precision® Rotary Jets<br>20 Precision® Directional Jets | 1 Moto-Massage® DX Jet (2)<br>2 SoothingStream® Jets<br>1 JetStream® Jet<br>1 Hydromassage® Rotary Jet<br>2 Precision® Rotary Jets<br>14 Precision® Directional Jets |
| Controls                          | IQ 2020® Color LCD Touchscreen  | IQ 2020® Color LCD Touchscreen  | IQ 2020® Color LCD Touchscreen   | IQ 2020® Color LCD Touchscreen   |
| Circulation Pump                  | SilentFlo 5000® Quiet<br>Continuous Filtration  | SilentFlo 5000® Quiet<br>Continuous Filtration  | SilentFlo 5000® Quiet<br>Continuous Filtration   | SilentFlo 5000® Quiet<br>Continuous Filtration   |
| Heater                            | No-Fault®<br>6000w/230v   | No-Fault®<br>6000w/230v   | No-Fault®<br>6000w/230v  | No-Fault®<br>1500w/115v or 6000w/230v  |
| Filtration                        | 3 Tri-X® 65 sq ft Filters, 195 sq ft<br>Total Surface Area, Top-Loading,<br>100% No-Bypass Filtration   | 3 Tri-X® 65 sq ft Filters, 195 sq ft<br>Total Surface Area, Top-Loading,<br>100% No-Bypass Filtration   | 3 Tri-X® 65 sq ft Filters, 195 sq ft<br>Total Surface Area, Top-Loading,<br>100% No-Bypass Filtration  | 3 Tri-X® 65 sq ft Filters, 195 sq ft<br>Total Surface Area, Top-Loading,<br>100% No-Bypass Filtration  |
| Water Care System                 | FreshWater® Salt System Included,<br>Smart Monitoring System Ready  | FreshWater® Salt System Included,<br>Smart Monitoring System Ready  | FreshWater® Salt System Included,<br>Smart Monitoring System Ready   | FreshWater® Salt System Includer<br>Smart Monitoring System Ready  |
| Electrical Requirements           | 230v/50 amp, 60 Hz  | 230v/50 amp, 60 Hz  | 230v/50 amp, 60 Hz   | 115v/20 amp, 60 Hz or 230v/50 amp  |
| GFCI Protected Sub-Panel          | Included  | Included  | Included   | Includes 20 amp GFCI Protected Power Cord**  |
| Music System (Optional)           | Wireless Audio System with Bluetooth® Technology  | Wireless Audio System with<br>Bluetooth® Technology   | Wireless Audio System with<br>Bluetooth® Technology***   | Wireless Audio System with<br>Bluetooth® Technology***   |
| Water Features                    | BellaFontana® Fountain  | BellaFontana® Fountain  | N/A  | N/A  |
|                                   |   |   |  |  |

\* Convertible to 230v/50 amp \*\* Excludes Canadian Models \*\*\* Subwoofer Not Available

|                                   | PRISM™  | PULSE <sup>®</sup>  | FLAIR®   |
|-----------------------------------|---|---|--|
| Seat Capacity                     | 7   | 7   | 6  |
| Dimensions<br>(Subject to Change) | 9'2" x 7'7" x 38"<br>279 cm x 231 cm x 97 cm  | 7'5" x 7'5" x 38"<br>226 cm x 226 cm x 97 cm  | 7'0" x 7'0" x 36"<br>213 cm x 213 cm x 91 cm   |
| Jet Count                         | 73  | 49  | 43   |
| Water Capacity                    | 525 g / 1990 L  | 445 g / 1685 L  | 335 g / 1270 L   |
| Dry Weight                        | 1190 lb / 540 kg  | 1015 lb / 460 kg  | 875 lb / 400 kg  |
| Filled Weight                     | 6795 lb / 3085 kg   | 5950 lb / 2700 kg   | 4720 lb / 2140 kg  |
| Shell Colors                      | Alpine White, Desert, Ice Gray, Platinum,<br>Tuscan Sun   | Alpine White, Desert, Ice Gray, Platinum,<br>Tuscan Sun   | Alpine White, Desert, Ice Gray, Platinum,<br>Tuscan Sun  |
| Cabinet Colors                    | Coastal Gray, Espresso, Sable   | Coastal Gray, Espresso, Sable   | Coastal Gray, Espresso, Sable  |
| Cabinet Type                      | Everwood® All-Weather Low-Maintenance   | Everwood® All-Weather Low-Maintenance   | Everwood® All-Weather Low-Maintenance  |
| Step Type                         | Limelight Step: Coastal Gray, Espresso, Sable   | Limelight Step: Coastal Gray, Espresso, Sable   | Limelight Step: Coastal Gray, Espresso, Sable  |
| Cover Colors                      | Black, Storm  | Black, Storm  | Black, Storm   |
| Cover Lifters                     | CoverCradle® Included, UpRite® Compatible   | CoverCradle®, CoverCradle® II, Lift n'Glide®,<br>UpRite®  | CoverCradle®, CoverCradle® II, Lift n'Glide®,<br>UpRite®   |
| Bottom Seal                       | HDPE Bottom Sheet   | HDPE Bottom Sheet   | HDPE Bottom Sheet  |
| Lighting                          | Raio® Multi-Color LED Interior: 32 Points of<br>Light, Plus Waterfall; Exterior: Front-corner   | Raio® Multi-Color LED Interior: 32 Points of<br>Light, Plus Waterfall; Exterior: Front-corner   | Raio® Multi-Color LED Interior: 32 Points of<br>Light, Plus Waterfall; Exterior: Front-corner  |
| Logo Light                        | Hot Spring Logo Badge Diagnostic Self-<br>Dimming Status Light  | Hot Spring Logo Badge Diagnostic Self-<br>Dimming Status Light  | Hot Spring Logo Badge Diagnostic Self-<br>Dimming Status Light   |
| Jet Pump 1                        | Wavemaster® 9200 2-Speed 2.5 HP,<br>Continuous Duty (5.2 HP, Breakdown Torque)  | Wavemaster® 9200 2-Speed 2.5 HP,<br>Continuous Duty (5.2 HP, Breakdown Torque)  | Wavemaster® 8200 2-Speed 2.0 HP,<br>Continuous Duty (4.0 HP, Breakdown Torque)   |
| Jet Pump 2                        | Wavemaster® 9000 1-Speed 2.5 HP,<br>Continuous Duty (5.2 HP, Breakdown Torque)  | Wavemaster® 9000 1-Speed 2.5 HP,<br>Continuous Duty (5.2 HP, Breakdown Torque)  | Wavemaster® 8000 1-Speed 2.0 HP,<br>Continuous Duty (4.0 HP, Breakdown Torque)   |
| Jet Pump 3                        | Wavemaster® 9000 1-Speed 2.5 HP,<br>Continuous Duty (5.2 HP, Breakdown Torque)  | N/A   | N/A  |
| Jets                              | 1 JetStream® XL Jet 1 XL Dual Rotary Jet 2 XL Single Rotary Jets 3 XL Directional Jets 7 Standard Dual Rotary Jets 4 Standard Single Rotary Jets 4 Standard Directional Jets 10 Precision® Rotary Jets 41 Precision® Directional Jets | 1 XL Dual Rotary Jet 1 XL Single Rotary Jet 2 XL Directional Jets 4 Standard Single Rotary Jets 2 Standard Directional Jets 4 Precision® Rotary Jets 35 Precision® Directional Jets | 1 XL Dual Rotary Jet 2 XL Single Rotary Jets 1 XL Directional Jet 6 Standard Dual Rotary Jets 2 Standard Directional Jets 31 Precision® Directional Jets |
| Controls                          | IQ 2020® Color LCD  | IQ 2020® Color LCD  | IQ 2020® Color LCD   |
| Circulation Pump                  | SilentFlo 5000® Quiet Continuous Filtration   | SilentFlo 5000® Quiet Continuous Filtration   | SilentFlo 5000® Quiet Continuous Filtration  |
| Heater                            | No-Fault®<br>4000w/230v   | No-Fault®<br>4000w/230v   | No-Fault®<br>4000w/230v  |
| Filtration                        | 2 Polyester 75 sq ft Filters, 150 sq ft Total<br>Surface Area, Top-Loading  | 2 Polyester 50 sq ft Filters, 100 sq ft Total<br>Surface Area, Top-Loading  | 2 Polyester 50 sq ft Filters, 100 sq ft Total<br>Surface Area, Top-Loading   |
| Water Care System                 | FreshWater® Salt System Ready,<br>Smart Monitoring System Ready   | FreshWater® Salt System Ready,<br>Smart Monitoring System Ready   | FreshWater® Salt System Ready,<br>Smart Monitoring System Ready  |
| Electrical Requirements           | 230v/50 amp, 60 Hz,<br>Convertible to 230v/70amp*   | 230v/50 amp, 60 Hz  | 230v/50 amp, 60 Hz   |
| GFCI Protected Sub-Panel          | Included  | Included  | Included   |
| Music System (Optional)           | Wireless Audio System with<br>Bluetooth® Technology   | Wireless Audio System with<br>Bluetooth® Technology   | Wireless Audio System with<br>Bluetooth® Technology  |
| Water Features                    | Vidro® Waterfall LED Backlit Ribbon   | Vidro® Waterfall LED Backlit Ribbon   | Vidro® Waterfall LED Backlit Ribbon  |

|                                   | FLASH™   | BEAM™ II   | BEAM™ I  |
|-----------------------------------|--|--|--|
| Seat Capacity                     | 7  | 4  | 4  |
| Dimensions<br>(Subject to Change) | 7'0" x 7'0" x 36"<br>213 cm x 213 cm x 91 cm   | 6' 8" x 6' 8" x 33"<br>203 cm x 203 cm x 84 cm   | 6' 8" x 6' 8" x 33"<br>203 cm x 203 cm x 84 cm   |
| Jet Count                         | 41   | 19   | 19   |
| Water Capacity                    | 360 g / 1365 L   | 295 g / 1115 L   | 295 g / 1115 L   |
| Dry Weight                        | 845 lb / 385 kg  | 700 lb / 320 kg  | 700 lb / 320 kg  |
| Filled Weight                     | 5070 lb / 2300 kg  | 3860 lb / 1750 kg  | 3860 lb / 1750 kg  |
| Shell Colors                      | Alpine White, Desert, Ice Gray, Platinum,<br>Tuscan Sun  | Alpine White, Desert, Ice Gray, Platinum,<br>Tuscan Sun  | Alpine White, Desert, Ice Gray, Platinum,<br>Tuscan Sun  |
| Cabinet Colors                    | Coastal Gray, Espresso, Sable  | Coastal Gray, Espresso, Sable  | Coastal Gray, Espresso, Sable  |
| Cabinet Type                      | Everwood® All-Weather Low-Maintenance  | Everwood® All-Weather Low-Maintenance  | Everwood® All-Weather Low-Maintenance  |
| Step Type                         | Limelight Step: Coastal Gray, Espresso, Sable  | Limelight Step: Coastal Gray, Espresso, Sable  | Limelight Step: Coastal Gray, Espresso, Sable  |
| Cover Colors                      | Black, Storm   | Black, Storm   | Black, Storm   |
| Cover Lifters                     | CoverCradle®, CoverCradle® II, Lift n'Glide®,<br>UpRite®   | CoverCradle®, CoverCradle® II, Lift n'Glide®,<br>UpRite®   | CoverCradle®, CoverCradle® II, Lift n'Glide®<br>UpRite®  |
| Bottom Seal                       | HDPE Bottom Sheet  | HDPE Bottom Sheet  | HDPE Bottom Sheet  |
| Lighting                          | Raio® Multi-Color LED Interior: 27 Points of Light, Plus Waterfall; Exterior: Front-corner   | Raio® Multi-Color LED Interior: 30 Points of<br>Light, Plus Waterfall; Exterior: Front-corner                          | Raio® Multi-Color LED Interior: 30 Points of<br>Light, Plus Waterfall; Exterior: Front-corner                          |
| Logo Light                        | Hot Spring Logo Badge Diagnostic Self-<br>Dimming Status Light   | Hot Spring Logo Badge Diagnostic Self-<br>Dimming Status Light   | Hot Spring Logo Badge Diagnostic Self-<br>Dimming Status Light   |
| Jet Pump 1                        | Wavemaster® 8200 2-Speed 2.0 HP,<br>Continuous Duty (4.0 HP, Breakdown Torque)   | Wavemaster® 9000 1-Speed 2.5 HP,<br>Continuous Duty (5.2 HP, Breakdown Torque)   | Wavemaster® 7000 1-Speed 1.65 HP,<br>Continuous Duty (3.5 HP, Breakdown Torque   |
| Jet Pump 2                        | Wavemaster® 8000 1-Speed 2.0 HP,<br>Continuous Duty (4.0 HP, Breakdown Torque)   | N/A  | N/A  |
| Jet Pump 3                        | N/A  | N/A  | N/A  |
| Jets                              | 1 XL Dual Rotary Jet 3 XL Single Rotary Jets 1 XL Directional Jet 4 Standard Single Rotary Jets 4 Standard Directional Jets 28 Precision® Directional Jets | 1 XL Directional Jet<br>2 Standard Single Rotary Jets<br>2 Standard Directional Jets<br>14 Precision® Directional Jets | 1 XL Directional Jet<br>2 Standard Single Rotary Jets<br>2 Standard Directional Jets<br>14 Precision® Directional Jets |
| Controls                          | IQ 2020® Color LCD   | IQ 2020® Color LCD   | IQ 2020® Color LCD   |
| Circulation Pump                  | SilentFlo 5000® Quiet Continuous Filtration  | SilentFlo 5000® Quiet Continuous Filtration  | SilentFlo 5000® Quiet Continuous Filtration  |
| Heater                            | No-Fault®<br>4000w/230v  | No-Fault®<br>6000w/230v  | No-Fault®<br>1500w/115v or 6000w/230v  |
| Filtration                        | 2 Polyester 50 sq ft Filters, 100 sq ft Total<br>Surface Area, Top-Loading   | 2 Polyester 50 sq ft Filters, 100 sq ft Total<br>Surface Area, Top-Loading   | 2 Polyester 50 sq ft Filters, 100 sq ft Total<br>Surface Area, Top-Loading   |
| Water Care System                 | FreshWater® Salt System Ready,<br>Smart Monitoring System Ready  | FreshWater® Salt System Ready,<br>Smart Monitoring System Ready  | FreshWater® Salt System Ready,<br>Smart Monitoring System Ready  |
| Electrical Requirements           | 230v/50 amp, 60 Hz   | 230v/50 amp, 60 Hz   | 115v/20amp, 60Hz, Convertible to<br>115v/30amp or 230v/50amp   |
| GFCI Protected Sub-Panel          | Included   | Included   | Includes 20 amp GFCI protected power cord*   |
| Music System (Optional)           | Wireless Audio System with<br>Bluetooth® Technology  | Wireless Audio System with<br>Bluetooth® Technology  | Wireless Audio System with<br>Bluetooth® Technology  |
| Water Features                    | Vidro® Waterfall LED Backlit Ribbon  | Vidro® Waterfall LED Backlit Ribbon  | Vidro® Waterfall LED Backlit Ribbon  |

<sup>\*</sup> Requires Additional 20amp Circuit Breaker. \*\* Excludes Canadian Models

| _                                 |  |  |   |
|-----------------------------------|--|--|---|
|                                   | RHYTHM®  | RELAY®   | PACE™   |
| Seat Capacity                     | 7  | 6  | 5   |
| Dimensions<br>(Subject to Change) | 7'0" x 7'0" x 36"<br>213 cm x 213 cm x 91 cm   | 7'0" x 7'0" x 36"<br>213 cm x 213 cm x 91 cm   | 6'10" x 6'10" x 33"<br>208 cm x 208 cm x 84 cm  |
| Jet Count                         | 40   | 40   | 24  |
| Water Capacity                    | 330 g / 1250 L   | 340 g / 1290 L   | 300 g / 1135 L  |
| Dry Weight                        | 845 lb / 383 kg  | 830 lb / 375 kg  | 775 lb / 350 kg   |
| Filled Weight                     | 4820 lb / 2185 kg  | 4715 lb / 2140 kg  | 4150 lb / 1880 kg   |
| Shell Colors                      | Alpine White, Pebble, Tuscan Sun,<br>White Pearl   | Alpine White, Pebble, Tuscan Sun,<br>White Pearl   | Alpine White, Pebble, Tuscan Sun,<br>White Pearl  |
| Cabinet Colors                    | Almond, Havana, Storm  | Almond, Havana, Storm  | Almond, Havana, Storm   |
| Cabinet Type                      | Everwood® All-Weather Low-Maintenance  | Everwood® All-Weather Low-Maintenance  | Everwood® All-Weather Low-Maintenance   |
| Step Type                         | Hot Spot Step: Almond, Havana, Storm   | Hot Spot Step: Almond, Havana, Storm   | Hot Spot Step: Almond, Havana, Storm  |
| Cover Colors                      | Black, Chestnut, Gray  | Black, Chestnut, Gray  | Black, Chestnut, Gray   |
| Cover Lifters                     | $\label{eq:coverCradle} \begin{tabular}{l} CoverCradle @ II, Lift n'Glide @, \\ UpRite @ \end{tabular}$  | CoverCradle®, CoverCradle® II, Lift n'Glide®, UpRite®  | CoverCradle®, CoverCradle® II, Lift n'Glide®,<br>UpRite®  |
| Bottom Seal                       | HDPE Bottom Sheet  | HDPE Bottom Sheet  | HDPE Bottom Sheet   |
| Lighting                          | Multi-Color LED Interior: 10 Points of Light;<br>Exterior: 4 Corner LED  | Multi-Color LED Interior: 10 Points of Light;<br>Exterior: 4 Corner LED  | Multi-Color LED Interior: 10 Points of Light;<br>Exterior: 4 Corner LED   |
| Logo Light                        | N/A  | N/A  | N/A   |
| Jet Pump 1                        | Wavemaster® 6200 2-Speed 1.5 HP,<br>Continuous Duty (3.2 HP, Breakdown Torque)   | Wavemaster® 6200 2-Speed 1.5 HP,<br>Continuous Duty (3.2 HP, Breakdown Torque)   | Wavemaster® 6200 2-Speed 1.5 HP,<br>Continuous Duty (3.2 HP, Breakdown Torque)  |
| Jet Pump 2                        | Wavemaster® 6000 1-Speed 1.5 HP,<br>Continuous Duty (3.2 HP, Breakdown Torque)   | Wavemaster® 6000 1-Speed 1.5 HP,<br>Continuous Duty (3.2 HP, Breakdown Torque)   | N/A   |
| Jet Pump 3                        | N/A  | N/A  | N/A   |
| Jets                              | 3 XL Directional Hydromassage Jets<br>2 XL Rotary Hydromassage Jets<br>3 Directional Hydromassage Jets<br>2 Rotary Hydromassage Jets<br>30 Precision® Directional Jets | 3 XL Directional Hydromassage Jets 2 XL Rotary Hydromassage Jets 3 Directional Hydromassage Jets 2 Rotary Hydromassage Jets 30 Precision® Directional Jets | 3 XL Directional Hydromassage Jets<br>2 Directional Hydromassage Jets<br>2 Rotary Hydromassage Jets<br>17 Precision® Directional Jets |
| Controls                          | IQ 2020® Mono Color LCD Panel  | IQ 2020® Mono Color LCD Panel  | IQ 2020® Mono Color LCD Panel   |
| Circulation Pump                  | SilentFlo 5000® Quiet Continuous Filtration  | SilentFlo 5000® Quiet Continuous Filtration  | SilentFlo 5000® Quiet Continuous Filtration   |
| Heater                            | No-Fault®<br>4000w/230v  | No-Fault®<br>4000w/230v  | No-Fault® 1000w/115v<br>or 4000w/230v   |
| Filtration                        | (1) Polyester 65 sq ft Filter, Top-Loading   | (1) Polyester 65 sq ft Filter, Top-Loading   | (1) Polyester 30 sq ft Filter, Top-Loading  |
| Water Care System                 | FreshWater® Salt System Ready  | FreshWater® Salt System Ready  | FreshWater® Salt System Ready   |
| Electrical Requirements           | 230v/50 amp, 60 Hz   | 230v/50 amp, 60 Hz   | 115v/20 amp Convertible to 115v/30 amp<br>or 230v/50 amp, 60 Hz   |
| GFCI Protected Sub-Panel          | Included   | Included   | Includes 20 amp GFCI Protected Power Cord**   |
| Music System (Optional)           | Wireless Audio System with<br>Bluetooth® Technology  | Wireless Audio System with<br>Bluetooth® Technology  | Wireless Audio System with<br>Bluetooth® Technology   |
| Water Features                    | Vidro® Waterfall   | Vidro® Waterfall   | Vidro® Waterfall  |

|                                   | STRIDE®   | SX <sup>®</sup>   | TX®   |
|-----------------------------------|---|---|---|
| Seat Capacity                     | 3   | 3   | 2   |
| Dimensions<br>(Subject to Change) | 7'0" x 5'5" x 29"<br>213 cm x 165 cm x 74 cm  | 6' 0 " x 6' 5" x 33"<br>183 cm x 196 cm x 84 cm                                       | 6'0" x 6'0" x 29"<br>183 cm x 183 cm x 74 cm  |
| Jet Count                         | 20  | 18  | 11  |
| Water Capacity                    | 225 g / 850 L   | 230 g / 870 L   | 190 g / 720 L   |
| Dry Weight                        | 570 lb / 260 kg   | 645 lb / 295 kg   | 635 lb / 290 kg   |
| Filled Weight                     | 2975 lb / 1350 kg   | 3090 lb / 1400 kg   | 2570 lb / 1165 kg   |
| Shell Colors                      | Alpine White, Pebble, Tuscan Sun,<br>White Pearl  | Alpine White, Pebble, Tuscan Sun,<br>White Pearl                                      | Alpine White, Pebble, Tuscan Sun,<br>White Pearl  |
| Cabinet Colors                    | Almond, Havana, Storm   | Almond, Havana, Storm   | Almond, Havana, Storm   |
| Cabinet Type                      | Everwood® All-Weather Low-Maintenance   | Everwood® All-Weather Low-Maintenance   | Everwood® All-Weather Low-Maintenance   |
| Step Type                         | Hot Spot Step: Almond, Havana, Storm  | Hot Spot Step: Almond, Havana, Storm  | Hot Spot Step: Almond, Havana, Storm  |
| Cover Colors                      | Black, Chestnut, Gray   | Black, Chestnut, Gray   | Black, Chestnut, Gray   |
| Cover Lifters                     | CoverCradle®, CoverCradle® II, Lift n'Glide®,<br>UpRite®  | CoverCradle®, CoverCradle® II, Lift n'Glide®  | Lift n'Glide®   |
| Bottom Seal                       | HDPE Bottom Sheet   | HDPE Bottom Sheet   | HDPE Bottom Sheet   |
| ighting                           | Multi-Color LED Interior:<br>6 Points of Light  | Multi-Color LED Interior:<br>6 Points of Light  | Multi-Color LED Interior:<br>4 Points of Light  |
| Logo Light                        | N/A   | N/A   | N/A   |
| Jet Pump 1                        | Wavemaster® 6200 2-Speed 1.5 HP,<br>Continuous Duty (3.2 HP, Breakdown Torque)  | Wavemaster® 6200 2-Speed 1.5 HP,<br>Continuous Duty (3.2 HP, Breakdown Torque)        | Wavemaster® 4200 2-Speed 1.0 HP,<br>Continuous Duty (1.7 HP, Breakdown Torque)                                      |
| Jet Pump 2                        | N/A   | N/A   | N/A   |
| Jet Pump 3                        | N/A   | N/A   | N/A   |
| Jets                              | 1 XL Directional Hydromassage Jet<br>1 XL Rotary Hydromassage Jet<br>3 Directional Hydromassage Jets<br>1 Rotary Hydromassage Jet<br>14 Precision® Directional Jets | 1 Moto-Massage® Jet<br>1 XL Rotary Hydromassage Jet<br>16 Precision® Directional Jets | 1 Moto-Massage® Jet<br>1 Directional Hydromassage Jet<br>1 Rotary Hydromassage Jet<br>8 Precision® Directional Jets |
| Controls                          | IQ 2020® Mono Color LCD Panel   | IQ 2020® Mono Color LCD Panel   | IQ 2020® Mono Color LCD Panel   |
| Circulation Pump                  | SilentFlo 5000® Quiet Continuous Filtration   | SilentFlo 5000® Quiet Continuous Filtration   | SilentFlo 5000® Quiet Continuous Filtration   |
| Heater                            | No-Fault® 1000w/115v<br>or 4000w/230v   | No-Fault® 1000w/115v<br>or 4000w/230v   | No-Fault® 1000w/115v<br>or 4000w/230v   |
| Filtration                        | (1) Polyester 30 sq ft Filter, Top-Loading  | (1) Polyester 30 sq ft Filter, Top-Loading  | (1) Polyester 30 sq ft Filter, Top-Loading  |
| Water Care System                 | FreshWater® Salt System Ready   | FreshWater® Salt System Ready   | FreshWater® Salt System Ready   |
| Electrical Requirements           | 115v/20 amp Convertible to 115v/30 amp or 230v/50 amp, 60 Hz  | 115v/20 amp Convertible to 115v/30 amp or 230v/50 amp, 60 Hz                          | 115v/15 amp Convertible to 115v/30 amp or 230v/50 amp, 60 Hz  |
| GFCI Protected Sub-Panel          | Includes 20 amp GFCI Protected Power Cord**   | Includes 20 amp GFCI Protected Power Cord**   | Includes 20 amp GFCI Protected Power Cord**   |
| Music System (Optional)           | N/A   | N/A   | N/A   |
| Water Features                    | N/A   | N/A   | N/A   |
|                                   |   |   |   |

<sup>\*\*</sup> Excludes Canadian Models

# A WARRANTY YOU CAN COUNT ON

We are passionate about making the world's best hot tubs and we stand behind them with robust and comprehensive warranties designed to give you peace of mind. Our warranties are our commitment to you, and we are proud to share them up front and in detail.

www.hotspring.com/warranty

|                            | Highlife <sup>®</sup><br>Collection | Limelight <sup>®</sup><br>Collection | Hot Spot <sup>®</sup><br>Collection |
|----------------------------|-------------------------------------|--------------------------------------|-------------------------------------|
| No-Leak Shell              | 7 Years                             | 7 Years                              | 5 Years                             |
| Shell Surface              | 7 Years                             | 5 Years                              | 2 Years                             |
| Cabinet                    | 5 Years                             | 5 Years                              | 2 Years                             |
| No-Leak<br>Plumbing        | 5 Years                             | 5 Years                              | 2 Years                             |
| No-Fault®<br>Heater        | 5 Years                             | 5 Years                              | 2 Years                             |
| Component<br>Warranty      | 5 Years                             | 5 Years                              | 2 Years                             |
| Interior Light<br>Assembly | 2 Years                             | 3 Years                              | 2 Years                             |
|                            |                                     |                                      |                                     |



## **Compare Spa Collections**

| Benefit                     | Features   | Highlife <sup>®</sup><br>Collection | Limelight <sup>®</sup><br>Collection | Hot Spot <sup>®</sup><br>Collection |
|-----------------------------|--|-------------------------------------|--------------------------------------|-------------------------------------|
| Massage                     | Moto-Massage® DX                                   | •                                   |                                      |                                     |
|                             | Moto-Massage                                       |                                     |                                      | SX & TX                             |
|                             | Comfort Control®                                   | •                                   | •                                    | •                                   |
|                             | SmartJet® System                                   | •                                   | •                                    | Pace <sup>™</sup>                   |
| Clean Water                 | 100% No-Bypass Filtration                          | •                                   |                                      |                                     |
|                             | Tri-X <sup>®</sup> Filters                         | •                                   |                                      |                                     |
|                             | Dual-Action Filtration                             |                                     | •                                    |                                     |
|                             | FreshWater® Smart Monitoring System                | Optional                            | Optional                             |                                     |
|                             | FreshWater® Salt System                            | •                                   | Optional                             | Optional                            |
| Energy<br>Efficiency        | Multiple Layers of High Density<br>Foam Insulation | •                                   |                                      |                                     |
|                             | FiberCor® Insulation                               |                                     | •                                    | •                                   |
|                             | Polymeric Base Pan and Substructure                | •                                   |                                      |                                     |
|                             | Polyethylene Sealed Bottom                         |                                     | •                                    | •                                   |
|                             | SilentFlo 5000° Circulation Pump                   | •                                   | •                                    | •                                   |
|                             | Patented Pump Shroud                               | •                                   | •                                    |                                     |
|                             | No-Fault® Heater                                   | •                                   | •                                    | •                                   |
|                             | Custom-Fit Insulated Cover                         | •                                   | •                                    | •                                   |
|                             | Meets CEC and APSP Energy<br>Efficiency Standards  | •                                   | •                                    | •                                   |
| Intuitive<br>Control        | Color LCD Touchscreen Control                      | •                                   |                                      |                                     |
|                             | Color LCD Control                                  |                                     | •                                    |                                     |
|                             | LCD Control  |                                     |                                      | •                                   |
|                             | Diagnostic Logo Light                              | •                                   | •                                    |                                     |
| Lighting &<br>Entertainment | Customizable LED Zone Lighting                     | •                                   |                                      |                                     |
|                             | Multi-Color LED Lighting                           | •                                   | •                                    | •                                   |
|                             | Exterior Lighting                                  | •                                   | •                                    | All except SX & TX                  |
|                             | Wireless Entertainment                             | Optional                            | Optional                             | Optional except Stride SX, TX       |

<sup>\*</sup>Check with local dealer for availability.

## Community

Join our community of Hot Spring® spa owners for ideas, perspectives, personal results, and more. Connect with our social channels and immerse yourself in our world.

Visit our website: hotspring.com

Follow us on social media:

• MotSpringSpas

**o** @hotspring\_spas

/hotspringspas

@HotSpringSpas





© 2025 Watkins Wellness, 1280 Park Center Drive, Vista, California 92081. All rights reserved. Specifications, colors, and surface materials subject to change without notice. Not all features available on all products. Printed in USA. Aria®, BellaFontana® water feature, Beam™, Clean Screen®, ComfortControl® System, CoverCradle®, CoolZone™, EnergySmart® Spa, Envoy®, EverFresh®, Everwood™ Cabinet, Every Day Made Better®, Feel good. Live Well. ®, FiberCor®, Flair®, Flash™, FreshWater®, FreshWater, FRESHWATER®, Grandee, Highlife®, Hot Spot®, Hot Spring®, HotSpring®, HydroPulse®, HydroStream® jet, IQ 2020®, I'm a Hot Tubber®, Jetsetter®, JetStream® jet, Lift 'n Glide®, Limelight®, Luminescence LED Light System, Moto-Massage® jet, Necessories®, Nobody Backs You Better®, No-Fault®, Pace™, Precision® jet, Prism®, Prodigy®, Pulse®, Raio®, Relay®, Rhythm®, Silent Flo 5000®, SmartJet® System, SoothingStream® water feature, Sovereign®, Stride®, The Absolute Best Hot Tub Ownership Experience®, Triumph®, Tri-X® filter, UpRite®, Vanguard®, Vanishing Act®, Vidro®, Vista®, Watkins the Home Relaxation Specialists™, Watkins Direct™, WaveMaster®, Watkins Wellness®, WeatherPro®, Virtual View™ are trademarks of Watkins Manufacturing Corp.











